



glo.stk.4.hrz™5-slider


your lighting rep has recommended the **glo.stk.4.hrz™** cylinder pendant for your project Let's take a quick look:



sizes and lumens



- P8624 (31"long) / 940 3200 lm
- P8636 (43"long) / 1400 4500 lm
- P8648 (55"long) / 1900 6450 lm
- P8672 (79"long) / 3000 9100 lm





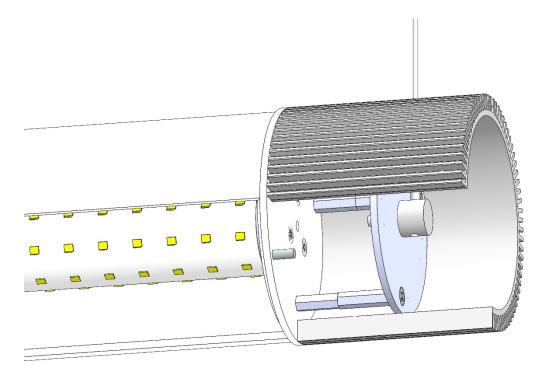
construction

driver in remote enclosure: constant current, programmable, field maintainable, universal input (120-277v), 0-10v controllable to 1% dimming

optional: CDVR



mounts to 5"dia. steel canopy in matte white finish.



2-pt 3ft/6ft stainless steel cables, field adjustable grippers, exact desired mounting height. non power feed leg has 2" matte white canopy.

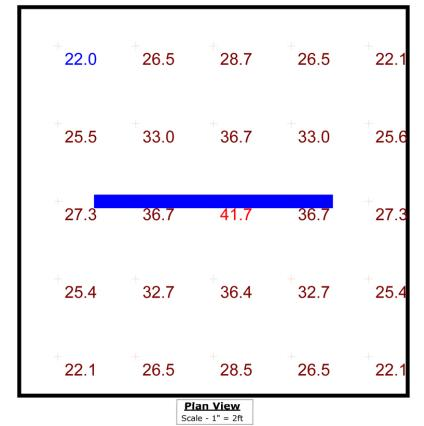
.100" thick aluminum end cap in matte white

90 cri flexible planar LED lighting sheet wrapped around extruded aluminum core provides totally even luminance



performance

Statistics						
Description	Symbol	Avg	Max	Min	Max/Min	Avg/Min
i.rod.4.hrz	+	29.1 fc	41.7 fc	22.0 fc	1.9:1	1.3:1



- 10' x 10' x 10'H space
- 80/50/20 reflectances
- bottom of fixture at 8' aff
- FC readings at 2.5' aff
- layout conducted using
 90 cri P8672-HX 7500
 lumens







www.impactltg.com

- spec sheet and color chart
- photometric files and BIM models
- built to order in Saint Louis, MO, USA
- 4-week lead time

